



- Log in BEA App with i-Token
- Go to "Investment" > "Linked Deposits" and then "Equity Linked Deposits"
- Tick the acknowledgement checkboxes and select "Proceed"



- Enter your Deposit Amount and enquiry details
  - Select "Proceed"



- Expand the "Reference Price" and select ar "Indicative Reference Value / Indicative Coupon (% p.a.)"
- Select "Proceed"



Select "Yes" to confirm your Risk Tolerance
Level



 Tick the declaration checkboxes and selec "Proceed"

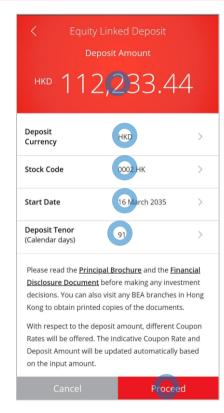


 Review the transaction details and select "Confirm"



Your transaction is submitted









- Enter your Deposit Amount and enquiry details
- Select "Proceed"

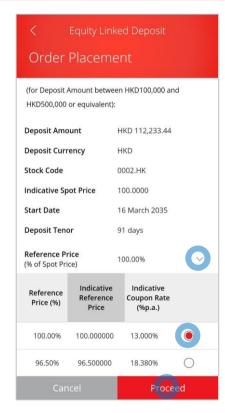








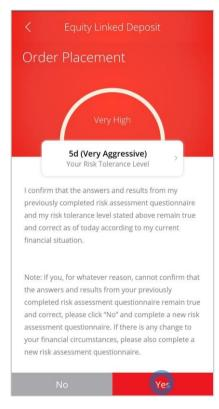






- Go to "Investment" > "Linked Deposits" and then "Equity Linked Deposits"
- Tick the acknowledgement checkboxes and select "Proceed"
- Enter your Deposit Amount and enquiry details
  - Select "Proceed"
- Expand the "Reference Price" and select an "Indicative Reference Value / Indicative Coupon (% p.a.)"
  - Select "Proceed"
- Select "Yes" to confirm your Risk Tolerance
  Level
- Tick the declaration checkboxes and select "Proceed"
- Review the transaction details and select "Confirm"
- Your transaction is submitted







- Log in BEA App with i-Toker
- Go to "Investment" > "Linked Deposits" and then "Equity Linked Deposits"
- Tick the acknowledgement checkboxes and select "Proceed"



- Enter your Deposit Amount and enquiry details
  - Select "Proceed"



- Expand the "Reference Price" and select ar "Indicative Reference Value / Indicative Coupon (% p.a.)"
  - Select "Proceed"



 Select "Yes" to confirm your Risk Tolerance Level



 Tick the declaration checkboxes and select "Proceed"

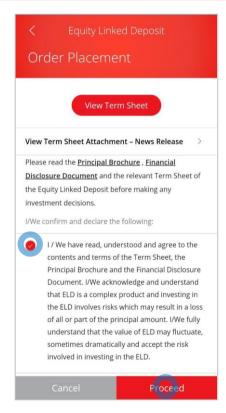


 Review the transaction details and select "Confirm"



Your transaction is submitte

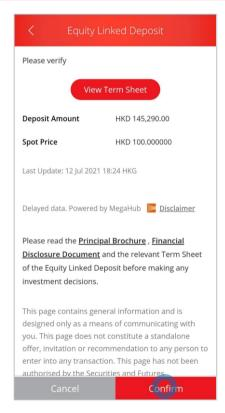






- Go to "Investment" > "Linked Deposits" and then "Equity Linked Deposits"
- Tick the acknowledgement checkboxes and select "Proceed"
- Enter your Deposit Amount and enquiry details
  - Select "Proceed"
- Expand the "Reference Price" and select an "Indicative Reference Value / Indicative Coupon (% p.a.)"
  - Select "Proceed"
- Select "Yes" to confirm your Risk Tolerance
   l evel
- Tick the declaration checkboxes and select "Proceed"
- Review the transaction details and select "Confirm"
- Your transaction is submitted

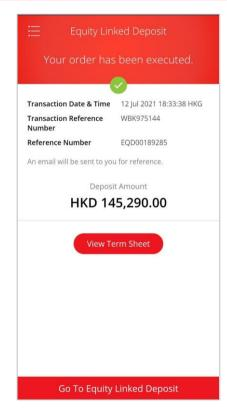






- Go to "Investment" > "Linked Deposits" and then "Equity Linked Deposits"
- Tick the acknowledgement checkboxes and select "Proceed"
- Enter your Deposit Amount and enquiry details
  - Select "Proceed"
- Expand the "Reference Price" and select an "Indicative Reference Value / Indicative Coupon (% p.a.)"
  - Select "Proceed"
- Select "Yes" to confirm your Risk Tolerance
  Level
- Tick the declaration checkboxes and select "Proceed"
- Review the transaction details and select "Confirm"
- Your transaction is submitted







- Go to "Investment" > "Linked Deposits" and then "Equity Linked Deposits"
- Tick the acknowledgement checkboxes and select "Proceed"



- Select "Proceed"
- Expand the "Reference Price" and select an "Indicative Reference Value / Indicative Coupon (% p.a.)"
  - Select "Proceed"
- Select "Yes" to confirm your Risk Tolerance
  Level
- Tick the declaration checkboxes and select "Proceed"
- Review the transaction details and select "Confirm"
- Your transaction is submitted

